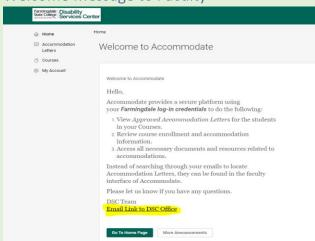
Guide to Accessing Student Accommodation Letters

- 1. Log in to Accommodate with your FSC credentials.
- 2. Home screen will have any Announcements for you to review.
- 3. Accommodation Letters on the Left navigation will be the main place you'll go to review Semester Accommodation Letters.

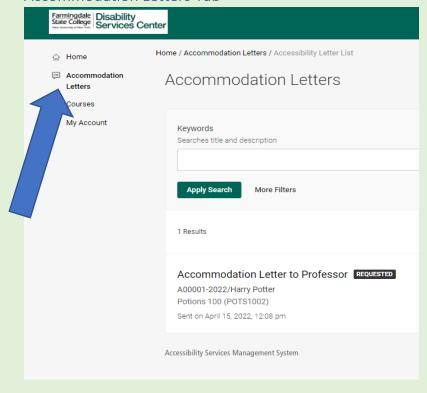
Log-in Screen

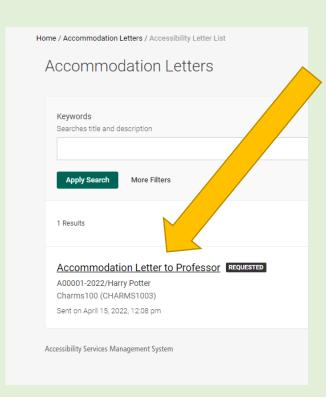


Welcome Message to Faculty



Accommodation Letters Tab

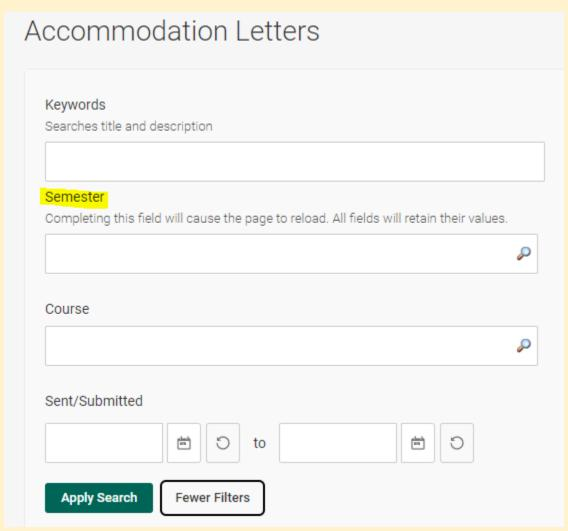




You can filter the Accommodation Letters by Semester, Course, Date or Keywords. Select the **More Filters** option.




For Semester Filter, complete the field and **Apply Search**.

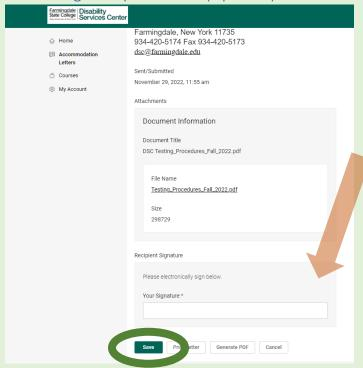


On the main portion of the page, you will see a list of letters for each student in your course that has Approved Accommodations for that semester. Hover over the letter you wish to review and click.

Sample Student Accommodation Letter



Confirming Receipt of Letter (Optional)



(**OPTIONAL**) Many professors will email us a confirmation of receipt. Now, you can easily open the letter and initial the bottom or write your full name and **SAVE**.

DSC will receive a notification that the Student's Approved Accommodation Letter for the semester has been received and reviewed.

Below is a look at what it will look like on our end.

Recipient(s)	Emailed	Draft	Sent/Submitted	Sent By	Signature	Parent Letter 🗎	Course	Notify Faculty
Minerva McGonagall (m.mcgonagall@hogwarts.edu)	Yes	no	November 29, 2022, 12:02 pm	Nicole Scruggs	mm 2022-11- 29 12:05:47	Accessibility Letter sent at November 29, 2022, 12:02 pm	Transfiguration 100 (TRNSFN100 4)	Yes